
Security Features -- Four Ways to Check Authenticity --




Touch and Feel

Intaglio printing

Numerals indicating face value

Tactile marks



Raised print feels rough to the touch.

(2) Hold to the Light

High-definition watermarks



High-definition watermark patterns are added to the background of the portrait watermark.

Watermark-bar-patterns



3 bars

10,000 yen

2 bars

5,000 yen 1,000 yen

1 bar

Vertical watermark bars are embedded in the notes. The number of bars differs by denomination.



(3) Tilt

Hologram





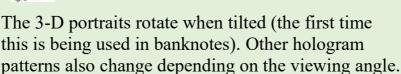












10,000 yen and 5,000 yen: stripe 1,000 yen: patch





These security features are also incorporated in the 5,000 yen and 1,000 yen notes.

Latent image





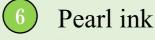
Numerals or letters appear when tilted.





Front: "10000" (denomination of the note)

Back: "NIPPON" ("Japan" in Japanese)







A pink, pearly pattern appears in the blank areas of the left and right margins when tilted.

(4) Use Tools







machines.

letters that cannot be reproduced by copy

Using a magnifying

glass reveals micro

Luminescent ink



The Governor's seal and some parts of the background pattern fluoresce under ultraviolet light.

